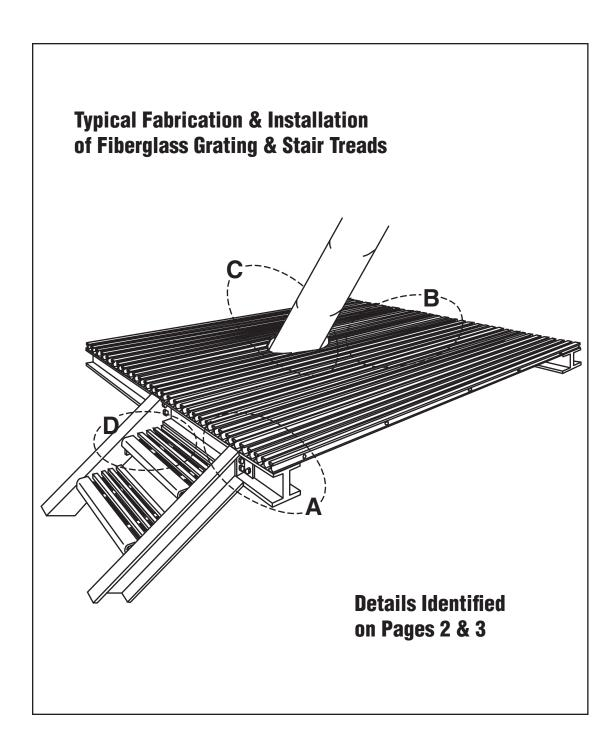
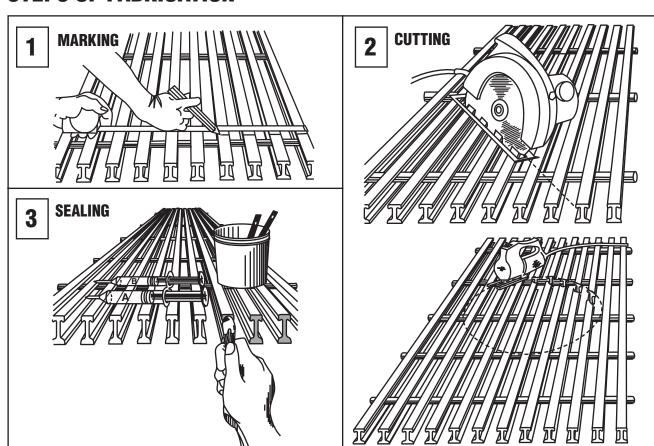


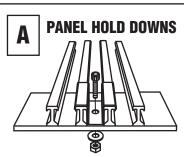
GRATING FIELD FABRICATION GUIDEFIBERGLASS GRATING & STAIR TREADS



STEPS OF FABRICATION



DURA DEK / DURA GRID INSTALLATION



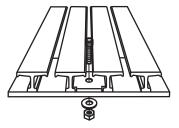
Weldable 316L stainless steel saddle clips are available for all grating series, except the T-1800 and T-3500 series.

NOTE: Recommend 2 hold downs at each support with a minimum of 4 per panel.

*Bolts are prices separately from the saddle clips.

Weldable 316L stainless steel insert clips are available for all grating series, except the T-1800 and T-3500 series.

*Bolts are prices separately from the hold down.



Weldable 316L stainless steel insert clips are available for series T-1800 and T-3500 only.

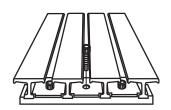
*Bolts are prices separately from the hold down.

B PANEL CONNECTORS

316L stainless steel saddle clips are available as panel connectors for I-bar grating and 2° T-bar grating.



Insert clip hold downs are available for I-bar grating and 2" T-bar grating.

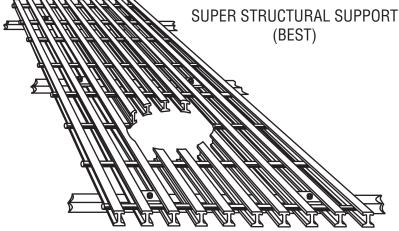


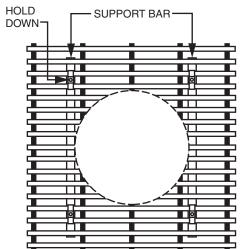
Insert hold downs are available for 1" T-bar grating.

NOTE: Panel Connectors are generally only used at midspan to assist in transferring load from section to section.



SUPPORTING AROUND CUTOUT AREAS





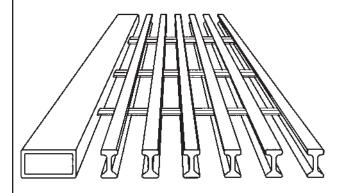
 It may be necessary to add additional super structural supports around cleanout area to support grating bearing bar ends

If it is not possible to add super structural supports around cutout area, the alternate method shown at the left is recommended.

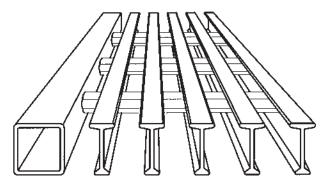
- Position hold downs on two uncut bearing bars beyond cutout area. (Distance between hold downs determines length of support bar needed.)
- · Secure hold downs to support bar.



STAIR TREADS



2" rectangular shaped nosing is used for all grating with depths of 1" and 1-1/2".



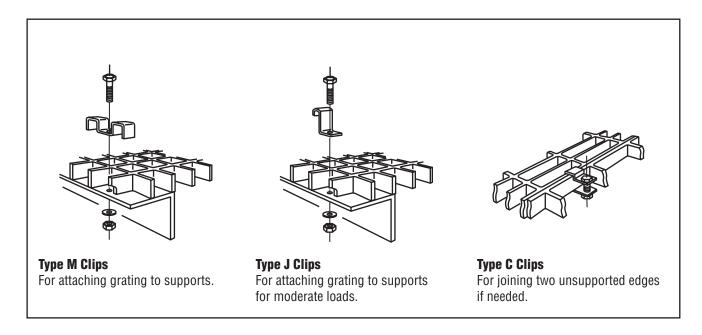
"Box" shaped nosing is used for all grating with 2" depths.

HOLD DOWNS ARE NOT PROVIDED WITH STAIR TREADS. FOUR S.S. SADDLE CLIP HOLD DOWNS RECOMMENDED PER TREAD.

SUPPORT ANGLES NOT PROVIDED. SUPPORT ANGLES AND OTHER FIBERGLASS STRUCTURES AVAILABLE FROM CHATFIELD DIVISION.

DURA GRADE® INSTALLATION

DURAGRATE® molded fiberglass panels are fabricated like DURADEK®/DURAGRID®. Use hold down clips to prevent panel drift. Hex bolt, nut and washer are available.



Grating Legs

Fixed and adjustable legs for molded grating are available to provide sturdy support for elevated flooring. Contact the Chatfield Division for your exact requirements.

TOOLS	CIRCULAR SAWSABRE SAW	3/16" ALLEN WRENCH7/16" WRENCH	SEALING KIT	NOTE: Tungsten carbide grit-edged blades are recommended for the saws (available from Chatfield Division).
-------	--	---	-------------	--



www.gefinc.com